

Lubricated Vane Medical Vacuum System with Premium NFPA Controls

Rev. 2/27/14

GENERAL

The Powerex medical vacuum system is designed to create a suction system to remove unwanted fluids or gases from hospital/laboratory working areas. The medical vacuum system package is compliant with the NFPA 99 requirements for Risk Category 1 systems. Each system is completely tested before shipment and includes:

- Multiple vacuum pumps and associated equipment
- AMSE air receiver
- Medical control panel

Each pump is factory piped to a common intake manifold. Vibration isolation pads are included with the system.

ROTARY VANE VACUUM PUMP

The medical vacuum pumps shall be of the rotary vane air-cooled design. Each vacuum pump shall be direct-driven through a shaft coupling by a TEFC electric motor. Belt drives shall not be permitted. The vacuum pumps shall be mounted on vibration isolators.

- Each vacuum pump shall be air-cooled and have absolutely no water requirements.
- Each pump is equipped with a 10 micron inlet filter for removal of particulates.
- Lubrication shall be provided by an integral, fully recirculating oil supply that is filtered by an automotive-type, spin-on oil filter. Non-recirculating (once-through) or partial re-circulating oil supply systems shall not be permitted. Each vacuum pump shall be capable of operation with ISO 100 viscosity oil.
- The oil separation systems shall be integral and shall consist of no less than three stages of internally installed oil and smoke eliminators through which the exhaust gas stream must pass. This system shall consist of bulk separation, oil mist elimination, and smoke elimination, and shall be capable of removing 99.9+ percent of all oil and smoke particles from the exhaust gas stream.
- Each vacuum pump shall include a built-in, antisuck-back valve, mounted at the pump inlet, and three sliding vanes.

MOTOR

The motor is continuous duty, C-face, TEFC, suitable for 208-230, or 460V, 3 phase, 60 hertz electrical operation.

AIR RECEIVER

The system shall include an ASME rated air receiver. The tank shall be equipped with a vacuum gauge, a sight gauge, by-pass valves, and a manual drain.

PREMIUM NFPA CONTROL PANEL

The control system provides automatic lead/lag sequencing and automatic alternation of all pumps in order to equalize the amount of usage among the available vacuum pumps. The Premium NFPA Control Panel shall include a gateway server card and all features listed below:

- PLC controller and a color touch screen panel which displays the operating status of the unit.
- Building automation communication gateway with BacNet® protocol and Web server features. Web servers features include email notifications in case the system is in alarm or has achieved one its maintenance intervals and requires service.
- Ethernet port for connection to BacNet® server or direct connection to facility Ethernet for viewing of system operations and status via device IP-address
- UL508A listed control panel in a NEMA 12 enclosure. The panel door will include: the color touch screen, an audible and visual alarms with an acknowledge button, and an HOA switch for each pump
- Magnetic starters
- Vacuum transducer for process control
- Single point power connection
- Redundant 120Vac control transformers with fused primary and secondary protection
- System overload trip, high temperature conditions or maintenance intervals for the pump will result in visual and audible alarms

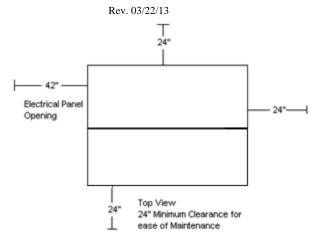
AVAILABLE OPTIONS

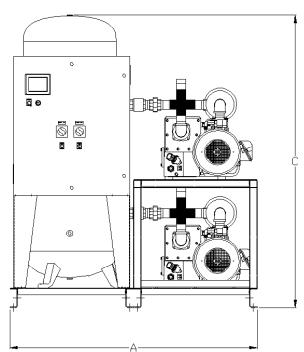
- ☐ Oil temperature gauges
- ☐ Internal tank lining for corrosion resistance

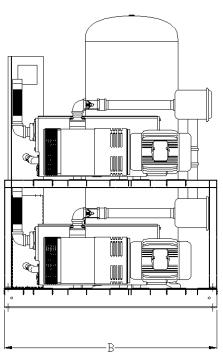


Medical Vacuum Package 7.5-10 HP with Premium Controls

	DIMENSIONS										
	DIM. DIM. DIM.										
MODEL	Α	В	С	Inlet	x2						
VPD0754	66"	55"	76"	2"	2"						
VPD1004	66"	55"	76"	2"	2"						







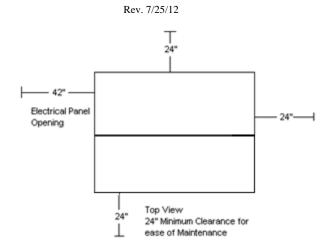
	Medical Vacuum Package with Premium Controls									
		SCFM @	NFPA Svstem	TANK SIZE		dB(A) ³	SYSTEM F.L.A.			SYSTEM
MODEL	HP	19" Hg	Capacity ¹	(Gal.)	BTU/HR ²	LEVEL	208V	230V	460V	WEIGHT
VPD0754	7.5	52	52	120V	19,088	79	44	42.8	22.4	2,000
VPD1004	10	77	77	120V	25,450	81	54.8	53.2	27.6	2,300

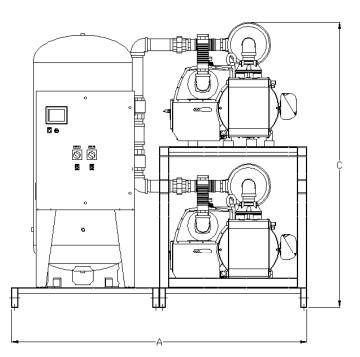
- 1- System Capacity is shown with one or more pumps in reserve per NFPA 99
- 2 BTU/HR Levels are shown with reserve pump(s) on standby
- 3 dB(A) is shown with one pump in reserve per NFPA99
- 4 3 Year Limited Warranty

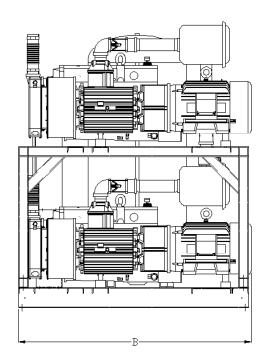


Medical Vacuum Package 15-25 HP with Premium Controls

	DIMENSIONS											
	DIM.	DIM.	DIM.									
MODEL	Α	В	С	Inlet	Outlet							
VPD1505	90"	70"	87"	3"	3"							
VPD2005	90"	70"	87"	3"	3"							
VDDOEGE	00"	74"	07"	2"	2"							







	Medical Vacuum Package with Premium Controls											
		SCFM @	NFPA Svstem	TANK		dB(A) ³	SYS	STEM F.I	SYSTEM			
MODEL	HP	19" Hg	Capacity ¹	SIZE	BTU/HR ²	LEVEL	208V	230V	460V	WT. (LBS.)		
VPD1505	15	111	111	200	38,175	83	82.8	76.8	39.4	3,200		
VPD2005	20	137	137	200	50,900	84	110	106	54	3,600		
VPD2505	25	168	168	200	63,625	85	138	126	64	5,000		

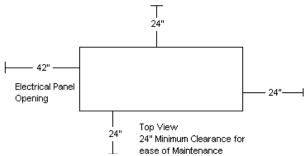
- 1- System Capacity is shown with one or more pumps in reserve per NFPA 99
- 2 BTU/HR Levels are shown with reserve pump(s) on standby
- 3 dB(A) is shown with one pump in reserve per NFPA99
- 4 3 Year Limited Warranty

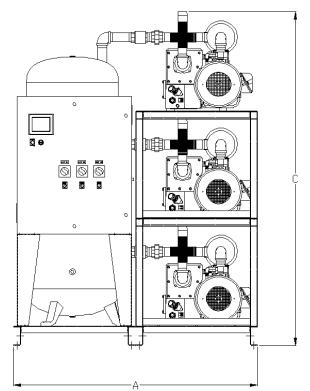


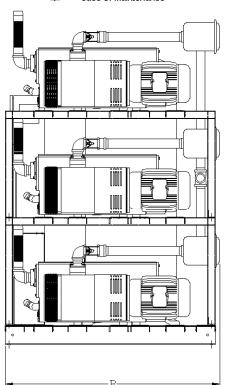
Medical Vacuum Package with Premium Controls

Rev. 03/22/13

	DIM.	DIM.	DIM.		Outlet
MODEL	Α	В	С	Inlet	х3
VPT0504	66"	55"	88"	2"	2"
VPT0754	66"	56"	88"	3"	2"
VPT1004	66"	56"	88"	3"	2"







	Medical Vacuum Package with Premium Controls											
		SCFM @ 19" Hg	NFPA Svstem	TANK		dB(A) ³	SYSTEM F.L.A.			SYSTEM		
MODEL	HP	Each	Capacity ¹	SIZE	BTU/HR ²	LEVEL	208V	230V	460V	WT. (LBS.)		
VPT0504	5	37	74	120	25,450	81	45.8	41	21.5	1,800		
VPT0754	7.5	52	104	120	38,175	82	65	63.2	32.6	2,450		
VPT1004	10	77	154	120	50,900	84	81.2	78.8	40.4	2,750		

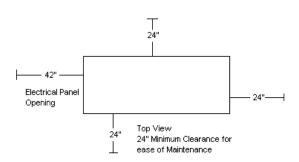
- 1- System Capacity is shown with one or more pumps in reserve per NFPA 99
- 2 BTU/HR Levels are shown with reserve pump(s) on standby
- 3 dB(A) is shown with one pump in reserve per NFPA99
- 4 3 Year Limited Warranty

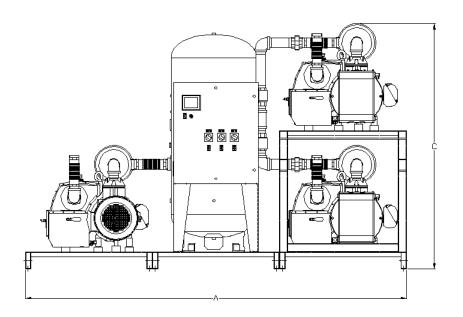


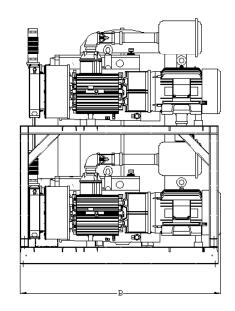
Medical Vacuum Package 15-25HP with Premium Controls

Rev. 7/25/12

MODEL	DIM. A	DIM. B	DIM. C	Inlet	Outlet x3
VPT1505	135"	70"	87"	4"	3"
VPT2005	135"	70"	87"	4"	3"
VPT2505	135"	71"	87"	4"	3"







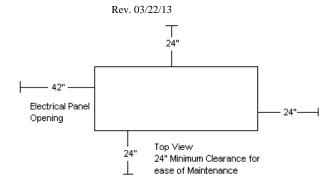
	Medical Vacuum Package with Premium Controls											
		SCFM @ 19" Hg	NFPA Svstem	TANK SIZE		dB(A) ³	SYS	STEM F.I	SYSTEM			
MODEL	HP	Each	Capacity ¹	(Gal.)	BTU/HR ²	LEVEL	208V	230V	460V	WT. (LBS.)		
VPT1505	15	111	222	240	76,350	86	123.2	114.2	58.1	5,800		
VPT2005	20	137	274	240	101,800	87	164	158	80	6,300		
VPT2505	25	168	336	240	127,250	88	206	188	95	6,950		

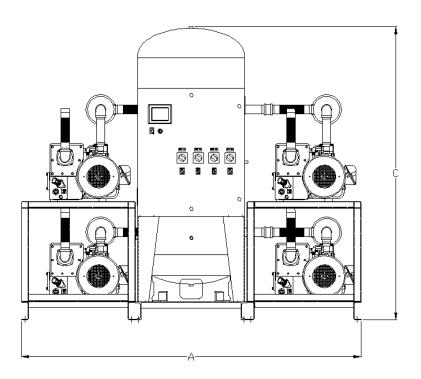
- 1- System Capacity is shown with one or more pumps in reserve per NFPA 99
- 2 BTU/HR Levels are shown with reserve pump(s) on standby
- 3 dB(A) is shown with one pump in reserve per NFPA99
- 4 3 Year Limited Warranty

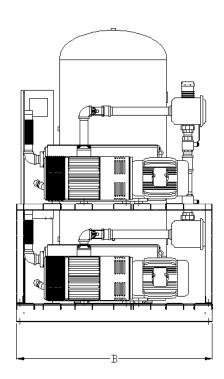


Medical Vacuum Tankmount Quadplex System with Premium Controls

	DIMENSIONS										
MODEL	DIM. A	DIM. B	DIM. C	Inlet	Outlet x4						
VPQ0505	98"	55"	83"	3"	2"						
VPQ0755	98"	55"	83"	3"	2"						
VPQ1005	98"	55"	83"	3"	2"						







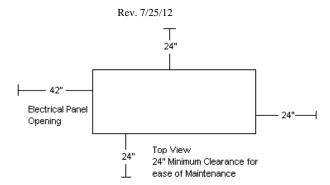
	Medical Vacuum Package with Premium Controls										
		SCFM @	NFPA	TANK		dB(A) ³	SYS	STEM F.I	CVCTTM		
MODEL	HP	19" Hg Each	System Capacity ¹	SIZE (Gal.)	BTU/HR ²	LEVEL	208V	230V	460V	SYSTEM WT. (LBS.)	
VPQ0505	5 (4)	37	111	200	38,175	83	60.4	54	28	2,500	
VPQ0755	7.5 (4)	52	156	200	57,263	84	86	83.6	42.8	3,000	
VPQ1005	10 (4)	77	231	200	76,350	86	107.6	104.4	53.2	3,600	

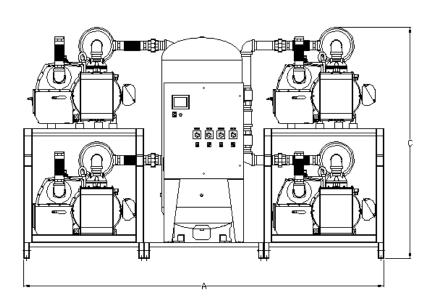
- 1- System Capacity is shown with one or more pumps in reserve per NFPA 99
- 2 BTU/HR Levels are shown with reserve pump(s) on standby
- 3 dB(A) is shown with one pump in reserve per NFPA99
- 4 3 Year Limited Warranty

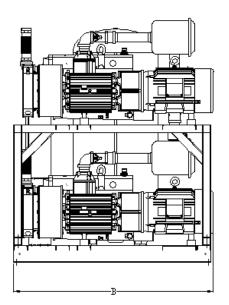


Medical Vacuum Tankmount Quadplex System with Premium Controls

DIM ENSIONS										
MODEL	DIM. A	DIM. B	DIM. C	Inlet	Outlet x4					
VPQ1505	135"	70"	90"	4"	3"					
VPQ2005	135"	70"	90"	4"	3"					
VPQ2505	135"	70"	90"	4"	3"					







	Medical Vacuum Package with Premium Controls												
		SCFM @	NFPA	TANK		dB(A) ³	SYS	STEM F.I	OVOTEM				
	l . <u></u> l	19" Hg	System	SIZE	BTU/HR ²	l <i>.</i> _ l	2221/		SYSTEM				
MODEL	HP	Each	Capacity ¹	(Gal.)	BIO/FIK	LEVEL	208V	230V	460V	WT. (LBS.)			
VPQ1505	15 (4)	111	333	200	114,525	88	163.6	151.6	76.8	7,000			
VPQ2005	20 (4)	137	411	200	152,700	89	218	210	106	7,700			
VPQ2505	25 (4)	168	504	200	190,875	90	274	250	126	8,600			

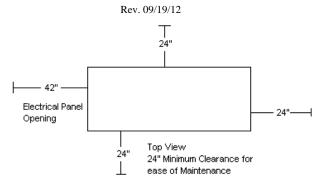
- 1- System Capacity is shown with one or more pumps in reserve per NFPA 99 $\,$
- 2 BTU/HR Levels are shown with reserve pump(s) on standby
- 3 dB (A) is shown with one pump in reserve per NFPA99
- 4 3 Year Limited Warranty

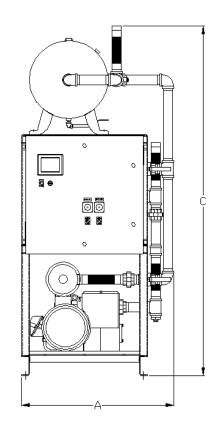


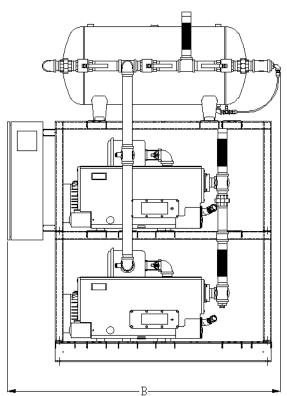
Medical Vacuum Tankmount

5HP-7.5HP with Premium Controls

	DIM.	DIM.	DIM.		
MODEL	Α	В	С	Inlet	Outlet
VPDT0402	40"	70"	89"	1-1/2"	1-1/2"
VPDT0502	39"	70"	89"	2"	2"
VPDT0752	39"	70"	89"	2"	2"







Medical Vacuum Tankmount - with Premium Controls												
		SCFM @	NFPA Svstem	TANK SIZE		dB(A) ³	SYSTEM F.L.A.		SYSTEM			
MODEL	HP	19" Hg	Capacity ¹	(Gal.)	BTU/HR ²	LEVEL	208V	230V	460V	WT. (LBS.)		
VPDT0402	5	26	26	60	12,725	71	29.6	28	15	1,590		
VPDT0502	5	37	37	60	12,725	71	31.2	28	15	1,815		
VPDT0752	7.5	52	52	60	19,088	79	44	42.8	22.4	2,295		

- 1- System Capacity is shown with one or more pumps in reserve per NFPA 99
- 2 BTU/HR Levels are shown with reserve pump(s) on standby
- 3 dB(A) is shown with one pump in reserve per NFPA99
- 4 3 Year Limited Warranty